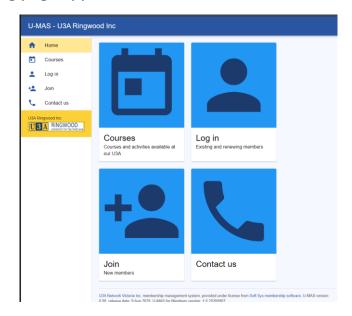


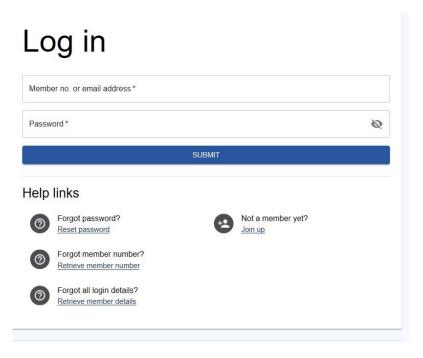
Instructions for Members

- **1.** Go to www.u3aringwood.org.au website and click on Member Login top right-hand side of screen
- 2. The following page appears



Tip. You can use a Tablet or a Smartphone. The display will adjust to screen size. However, if you have shaky fingers stick to Tablet/Laptop/PC.

3. Click on Login

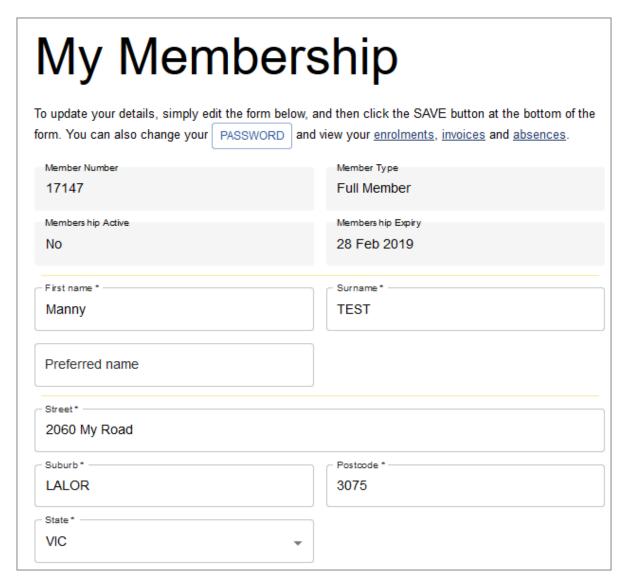


4. Login using Member No (or email address) and Password.



Tip. If you are sharing a device with a family member and autofill is on you will have to over-ride to enter a password for the person who is not the primary user.

5. After successful login you will see My Membership details (incomplete screen shown)



Tip. Check your Membership Details are correct.

6. Click on Courses in the Menu on the left

Tips

Courses are arranged in block of 20 Courses



- Tip Use the arrows at the top < > to move between blocks of courses >I takes you to the last block of courses
- I< takes you back to the first block of courses

Filter allows you to narrow the selection

Course Display Settings			
Show Timespan	Show Categories		
Current timetable ▼	TICK ALL UNTICK ALL		
Exclude	ART: Art activities		
Finished courses	BUS TRIP: Bus trip		
Full courses	COMPUTER: Computing		
Closed courses	CRAFT: Craft		
Sort By	CULTURAL: Multicultural activities- information		
Day of week ▼	DANCE: Dancing		
Then By	Email: Remote classes		
Course code -	offered online EXERCISE: Exercise		
	✓ GAMES: Games		

Filter aids in navigating the course offerings. Note the defaults are shown above but you can adjust the filter and click **Apply Changes**. The selection below is a portion of courses using Category "Online" sorted by Day of the Week.



ZOOM Listening to Your Story	03ONL04	15 Jul 2020 - 25 Nov 2020	~
ZOOM Wednesday Chat with Friends	03ONL05	15 Jul 2020 - 25 Nov 2020	~
ZOOM Introduction to Genealogy	03ONL06	15 Jul 2020 - 25 Nov 2020	~
Office Use Only	20ZZZ14	1 Jul 2020 - 29 Oct 2020	~
Day of week Thursday			
Course	Course code	Dates	
ZOOM Technology and Computers for Senior	04ONL01	16 Jul 2020 - 26 Nov 2020	~
ZOOM Singing For Joy	04ONL02	16 Jul 2020 - 26 Nov 2020	~

7. Course Selection

If you are interested in a Course click on that Course eg: Office Use Only to bring up the details as part shown below:

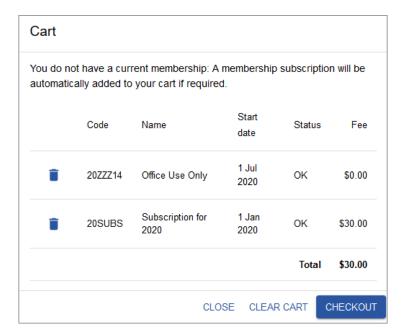
	Control of the Contro
Timetable	None
	Day: Wednesday, 12:00 PM - 3:00 PM
	Dates: 1 Jul 2020 - 29 Oct 2020
	Next date: 26 Aug 2020
Availability	Accepting enrolments? Yes
	Capacity: 5, enrolled: 4, available: 1, waitlisted: 0
Full Fee	\$0.00
	ADD TO CART CLOSE

- 8. To select this course click on ADD TO CART
- 9. If you are re-enrolling or enrolling for the first time the Cart will show 2 items as the Subscription will be included in the Cart

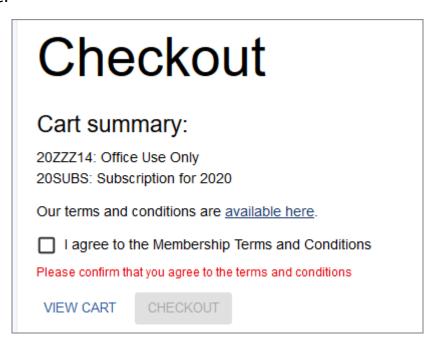




10.Click on Cart. The selected course/s will be shown as well as the Subscription Fee (note the fee may change from year to year. If you made an error selecting the course you can remove it and reselect from the Courses menu

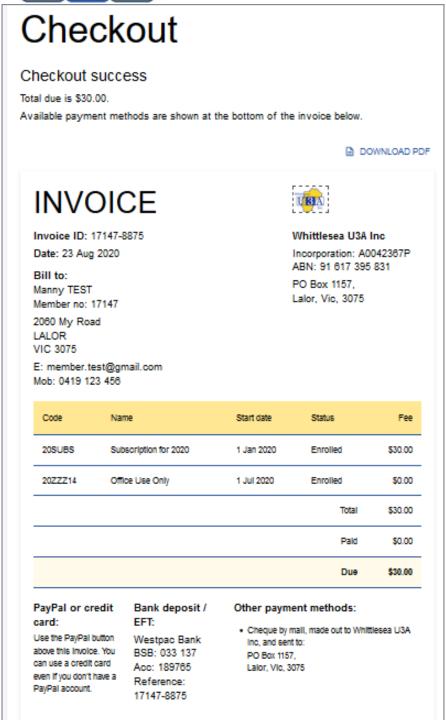


11.Click on Checkout. You need to tick the box agreeing to Terms and Conditions before checking out. Terms and conditions can be found on the Website.



12.Once you have ticked the "I agree to the Membership Terms and Conditions, click Checkout and the Invoice will appear.





Tip: Payment options available are shown on the Invoice. If PayPal is available (not shown above) you can pay online by clicking on the PayPal button. The other options require payment to be made via bank transfer, cheque to office, etc.

13.If paying offline you can close the invoice and logout to make your payment. Note, you will not be an Active Member till payment is received and your Member Details are updated by the office